TITANIUM DIOXIDE SELF-CLEANING COATING FOR CRITICAL INFRASTRUCTURE PROTECTION

Alessandro Sassolini

ARPA Lazio, Via Salaria n 4-6, Rieti 02100, Italia

ABSTRACT

Self-cleaning building materials is a form of passive safety technology that can be used to provide increased resistance against in CBRN incidents. This paper is aimed at evaluating the effectiveness of a self-cleaning coating based on a dispersion in ethanol of titanium dioxide powder at 0.5 gr/L distributed directly on stone materials. The parameters matter of the study were stealthiness, performance against a toxic industrial chemical (TIC) and durability.

Keywords: Titanium Dioxide; Self Cleaning Coating; Toxic Industrial Chemicals; Building Materials

2 Introduction:



This paper is aimed at evaluating the effectiveness of a self-cleaning coating based on a

Our work highlights self-cleaning building materials as passive safety technologies, which can inherently provide increased resistance against a CBRN incident or speed up the return to full efficiency after the incident. A number of experimental evidences have confirmed the ability Titanium dioxide to oxidise organic molecules (Cassar *et al.*, 2004). It has also been demonstrated that these coatings have anti microbial activity which leads to oxidization of microorganisms, such algae (Linkous *et al.*, 2002) and bacteria (Zhang & Chen, 2009; Gupta *et al.*, 2013; Sikong *et al.*, 2010; Haghi *et al.*, 2012; Jain *et al.*, 2012). Also the use of photocatalyst in degradation of CWA is well documented (Vorontosov *et al.*, 2004, 2005; Ming-Show *et al.*, 2006).

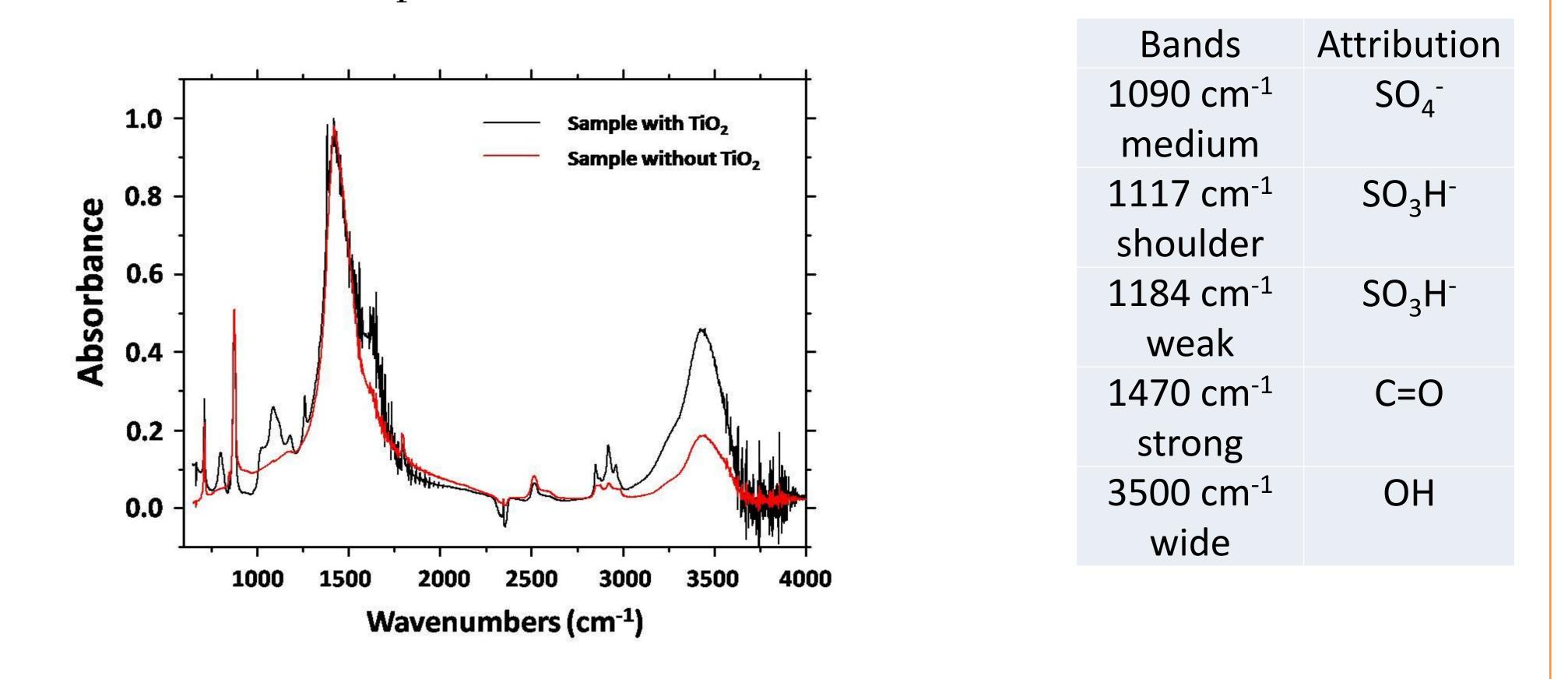


dispersion in ethanol of micrometer size Degussa P25 TiO_2 powder at 0.5 gr/L spread directly on carbonatic stone materials. The parameters analyzed were: performance against hydrogen sulphide, a toxic industrial chemical (TIC), durability and stealthiness. The protected stone is exposed to hydrogen sulphide and irradiated with UV, the following photocatalyzed reactions occurs.

 $H_2S + O_2 \longrightarrow H_2SO_4$

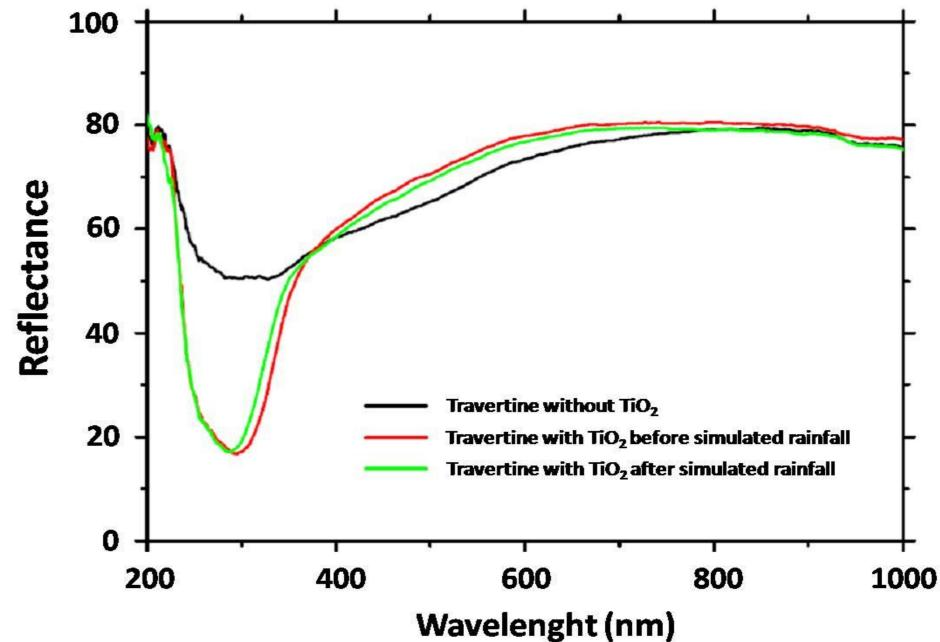
 $H_2SO_4 + CaCO_3 \longrightarrow CaSO_4 + H_2O + CO_2$

This highly toxic hydrogen sulphide is converted to not toxic calcium sulphate. This fact is demonstrated by the following FTIR spectra that show the formation of sulphate ion on the surface of carbonatic stone material during irradiation, fact that not occur if the titanium dioxide is not present.





Conclusion: In this work self cleaning materials have been qualitatively evaluated. Also a easy to do and low cost treatment demonstrate interesting performance of durability and have the capability of oxidize, and then partly remove from air, a Toxic Industrial Chemical. We also evaluated that a single treatment on common stone material can be considered of low visibility. It is necessary to underline that additional studies are required to properly evaluate the performance of self-cleaning mortar and concrete to obtain a more precise assessment of these materials Due to its strong 320 nm absorbance band, TiO_2 can be detected (as shown by the difference between the black and red lines in following figure 6). It is observed that there is no difference between the UV spectra obtained in Figure 5 before (red line) and after (green line) simulated rainfall.



in CBRN Defence.

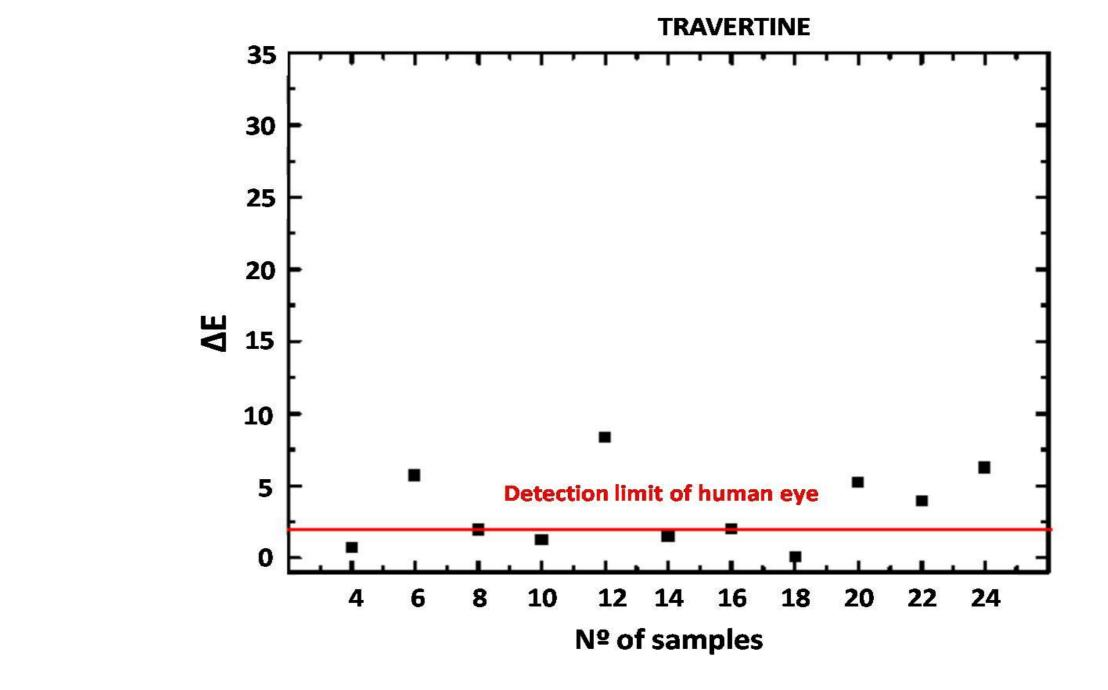
References

Cassar, L. (2004). Phocatalysis of cementitious materials: clean buildings and clear air. MRS Bullettin 29:328-331.

- Linkous, C. A., Carter, G. J., Locuson, D. B., Ouellette, A. J., Slattery, D. K., & Smitha, L. A. (2000). Photocatalytic inhibition of algae growth using TiO_2 , WO_3 , and cocatalyst modifications. *Environ. Sci. & Technol.*, **34**:4754-4758.
- Vorontsov, A. V., Kozlov, D. V., Smirniotis, P. G., & Parmon, V. N. (2005). TiO2 photocatalytic oxidation: I. Photocatalysts for liquid-phase and gas-phase processes and the photocatalytic degradation of chemical warfare agent simulants in a liquid phase. *Kinet. Catal.*, **46**:189-203.
- Haghi, M., Hekmatafshar, M., Janipour, M.B., Seyyedgholizadeh, S., Faraz, M.K.,
- Sayyadifar, F. & Ghaedi, M. (2012). Antibacterial effect of TiO_2 nanoparticles on pathogenic strain of *E. coli. Intl. J. of Adv. Biotec. and Res.* **3**:621-624
- Sikong, L., Kongreong, B., Kantachote, D. & Sutthisripok, W. (2010). Photocatalytic activity and antibacterial behavior of Fe³⁺-Doped TiO₂/SnO₂ nanoparticles. *Energy Res.* J. 1:120.

Zhang, H. & Chen, G. (2009). Potent antibacterial activities of Ag/TiO_2 nanocomposite powders synthesized by a one-pot sol-gel method. *Environ. Sci. Technol.* **43**:2905-2910.

From the reflectance UV-Vis spectra, a quantitative measure of colour can be obtained. It is expressed as a point in a limited three-dimensional space, which are called chromatic coordinates. A value of DeltaE= 2 is considered as the limit of sensitivity of the human eye. This value is reported in Figure 4, which also shows the measures of variation of colour on 25 TiO2 treated travertine plates, where these variations are averaging on the same order of magnitude.



IW CBRNe 2015

Università di Roma Università di Roma Tor Vergata INTERNATIONAL CBRNe MASTER COURSES Chemical, Biological, Radiological, Nuclear and explosive Department of Industrial Engineering and School of Medicine and Surgery Web sites: <u>www.mastercbrn.com</u> E-mail : <u>info@mastercbrn.it</u>